



Sink Leonardo 32" x 20" - U/M

Kitchen Sinks

Code: 1021 660

AISI 304 Stainless steel Satin finish Undermount x cross bending for easy water draining



DETAILS

Edge/Installation Type	Undermount
Series	Leonardo
Texture	Satin
Material	AISI 304 stainless steel
Thickness	16 Gauge (1.5 mm)
Overall dimensions	31 ^{1/2} " × 19 ^{5/16} "
Bowls dimensions	1 bowl 30" x 15 ^{3/4} "
Bowls depth	10 "

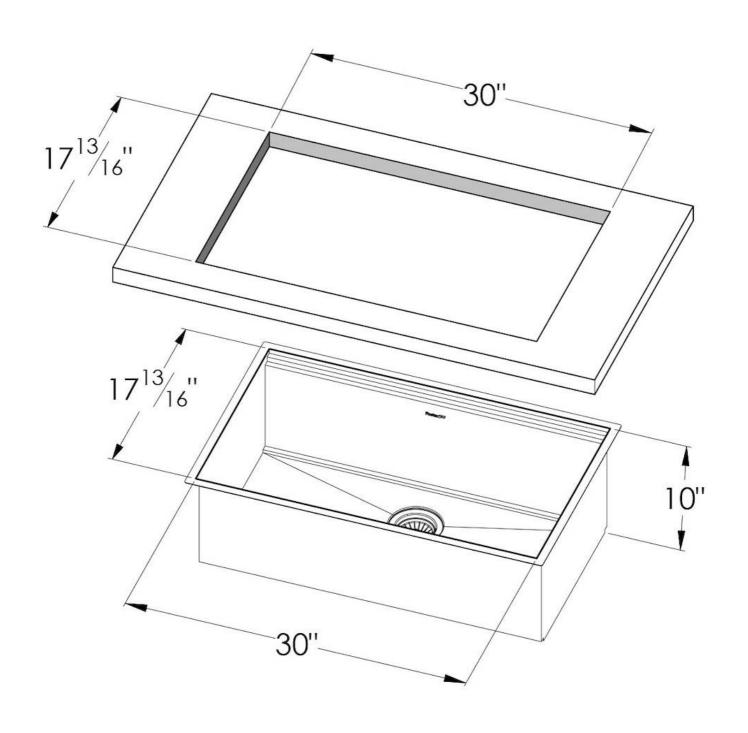


Cut out	30" x 17 ^{13/16} "
Waste fitting type	3 ½" - with stainless steel basket
Bowls bottom	X cross bending for easy water draining
Underside	Protected with heavy duty undercoating
Fixing system	Undermount fixing kit (brass insert and clips)
FEATURES	
Diamond-shape bottom	The draining of water is an important feature in a sink, and it's always taken good care of in Foster products. In the bent-welded sinks, which would have a flat bottom, the proper draining is guaranteed by the elegant beveling, which helps the water flow.
High thickness	1.5 mm thick steel. A significant thickness, which guarantees the maximum sturdiness and durability.
Basket 3,5" waste fitting	The drain is equipped with a large 3.5" drain, with the practical basket cap that prevents the discharge of solid parts.
Triple recess - sliding accessories	The Foster Milano sink has an ingenious design that makes it simple to use a large set of optional accessories. On the topmost supporting step, the innovative Black grids slide, creating a large and practical surface to rinse food and crockery. The second step is meant to support and allow the sliding of a complete combination of accessories, which make some operations practical and safe: rinse, drain, slice, grate everything can be done inside the sink. The third supporting step is on the bottom of the bowl. On this step one can rest the Black grids, making it possible to rinse foodstuffs without their coming in contact with the bottom of the sink, which may be dirty.

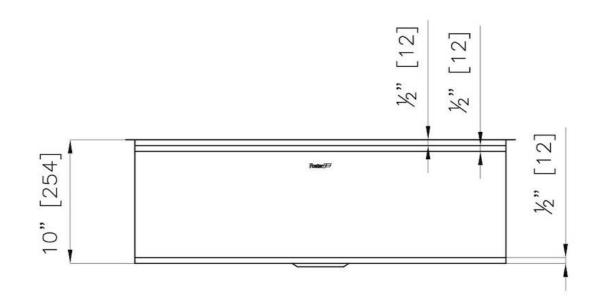
TECHNICAL DATA

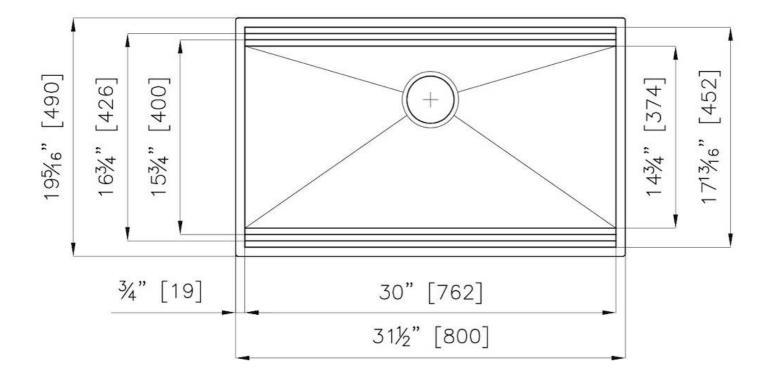
which may be dirty.

Foster ==



Foster ==

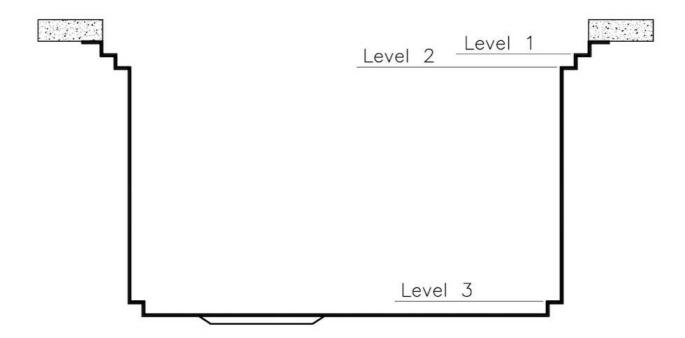






Leonardo Optional accessories

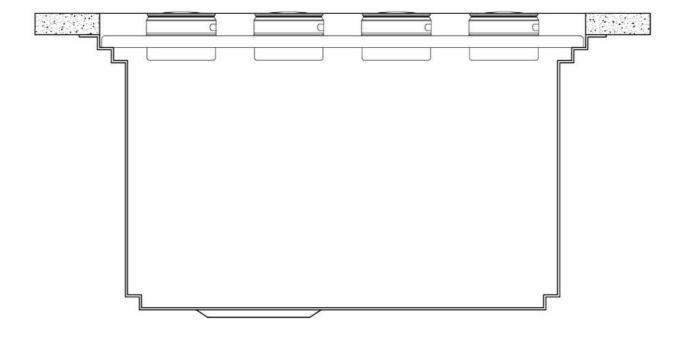
The "rails" system makes it possible to use a combination of numerous accessories. Grids, chopping boards, utensils' ranging system, bowls and containers of different dimensions can be alternated in the workspace with a simple gesture, and can easily be stacked, in order to be on hand at all times.





Leonardo Level 1

Compatible accessories:





Leonardo Level 2

Compatible accessories:

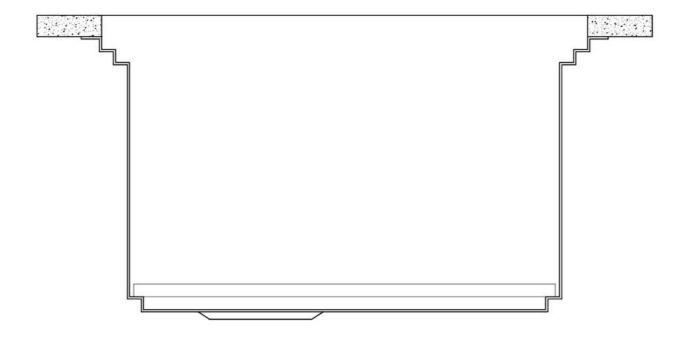
8153 100 8631 300 8644 101





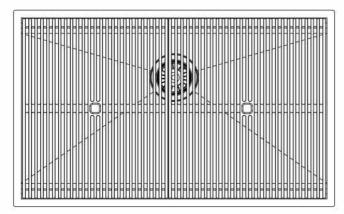
Leonardo Level 3

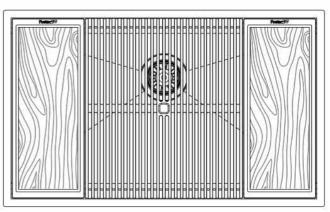
Compatible accessories: 8100 600





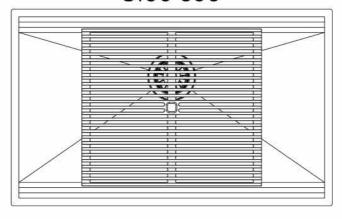






Edge positioning

8100 600



Bottom positioning

OPTIONAL ACCESSORIES

Foster ==



3 Bottles-holder set 8100 621



3 Bowls set 8100 622



4 Spices-holder set 8100 620



Black Grid 8100 600



Black Grid 8100 601



Chopping Board 8642 000

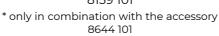


Chopping Board 8631 300



support and food collection tray 8159 101







Stainless Steel dishes holder 8100 303 * only in combination with the accessory 8644 101



Stainless steel perforated pan

8151 000

* only in combination with the accessory 8644 101



Twin Chopping Board 8644 101



Waste disposer throat 8669 043





White bowl 8153 100

RECOMMENDED PAIRINGS



Faucet Capri 8467 005



Faucet Salina 8487 005



Milano Cooktop 4 burners inLine 7640 900



Milano Induction Cooktop 4 Plate inLine 7334 945